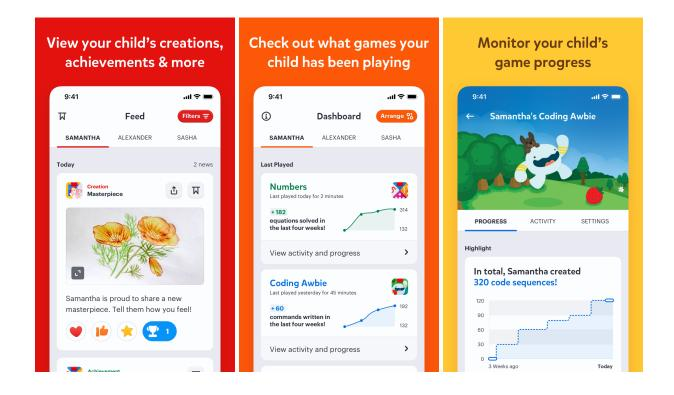


### Stay in the loop with Osmo!

Osmo Parent is a free app that offers grown-ups insight into their kids' daily activity and progress within Osmo games, plus activity ideas and conversation topics to use outside of screen time.





## **Table of Contents**

Table of Contents	2
How does Osmo Parent work?	3
Current List of Compatible Games	3
Coming Soon	4
Basic Support	4
Getting Started	5
How to Create an Osmo Parent Account	5
Get to Know the Osmo Parent App	6
Feed	7
Feed - Bookmarks and Filter	8
Dashboard	9
Dashboard - Progress and Activity Screen	10
Dashboard - Game Settings Screen	11
Games	12
Games - Discover Games	13
Account	14
Account - Settings and Notifications	15
Account - Multiple Game Profiles	16
Account - Delete Game Profiles	17
Appendix	18
Other Questions	
Redeem Welcome Gift	18



## **How does Osmo Parent work?**

Osmo Parent lets you:

- Track time played in each Osmo game
- Follow along with learning progress, receiving notifications when achievements are reached
- Collect activity ideas and conversation starters to use outside of screen time
- Earn play tips and fun Osmo facts to get the most out of your Osmo Play System
- Browse start guides and manuals for all games in the Osmo universe

Learn more at www.playosmo.com

# **Current List of Compatible Games**

These games are fully compatible with the parent app.

	ABC's	00	Monster
	Coding Awbie		Newton
	Costume Party	EDUCATION	Numbers Education
	Detective Agency		Numbers
	Super Studio Mickey Mouse		Pizza Co.
	Super Studio Frozen 2		Squiggle Magic
	Super Studio Incredibles 2		Stories
	Super Studio Princess	EDUCATION	Tangram Education
<b>63</b> 7	Counting Town		Tangram



Shape Builder	EDUCATION	Words Education
Masterpiece	N C	Words

# **Coming Soon**

For these games, we're hard at work to bring information such as Game Progression and Daily Activity into the parent app. Start Guides, Game Manuals, and more are already available.

	Words Explorers		Math Buzz
	Coding Duo	5	Numbers Cooking Chaos
	Coding Jam		Lettertopia
	Kaleidoscope	n a	Numbers Toybox
	Math Wizard and the Secrets of	A	Words Chomp
5	Math Wizard and the Magical W		

## **Basic Support**

For these games, information such as Game Progression and Daily Activity won't be supported. However, Start Guides, Game Manuals, and more are available.

	Words Explorers				
--	-----------------	--	--	--	--



## **Getting Started**

The Osmo Parent App can be downloaded for both iOS and Android devices. Download the app today to get started.

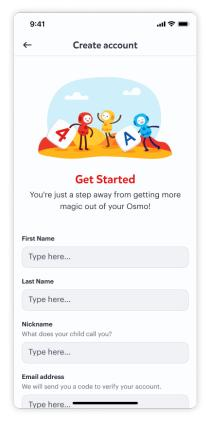


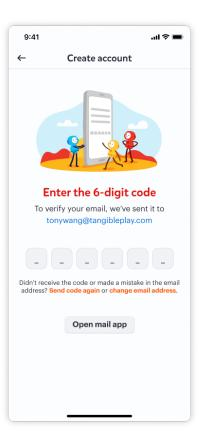


### How to Create an Osmo Parent Account

If you have an existing Osmo account, simply sign in with that to access all your game information. If you don't have an Osmo account, open the Osmo Parent App and **Sign Up** for an account. The account will be verified via your email address.



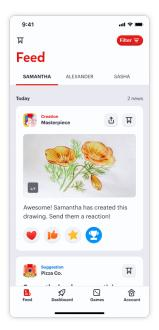






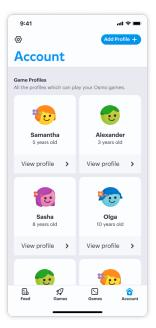
## **Get to Know the Osmo Parent App**

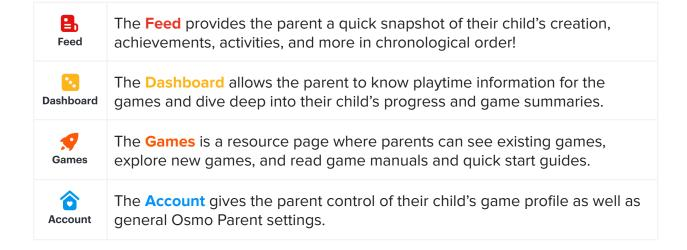
The Osmo Parent app is broken down into four main views, the Feed, Dashboard, Games, and Account.







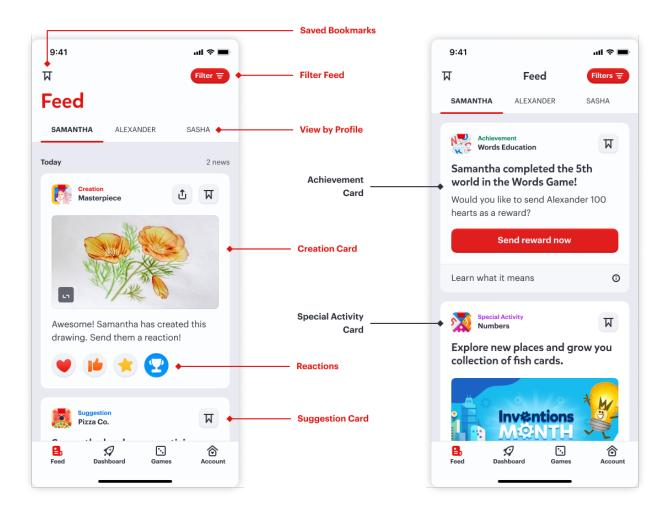






## Feed

View your child's creations, achievements, suggestions for additional activities, send Osmojis for encouragement, and more. These are sorted chronologically, with the most recent one, so that you get the latest updates about your child's progress.

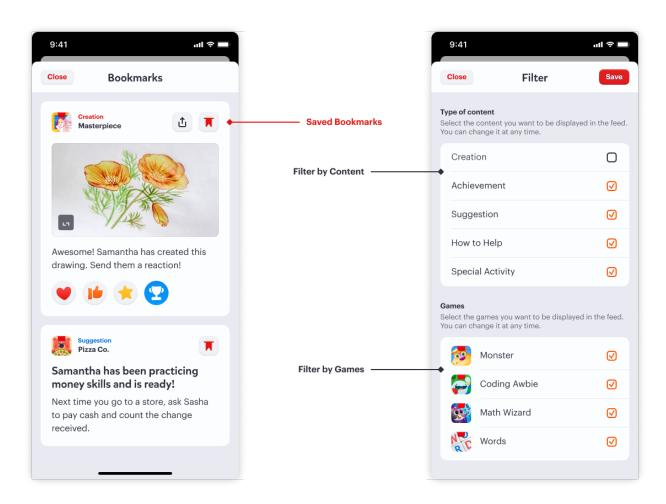




#### Feed - Bookmarks and Filter

From the **Saved Bookmarks**, you can save your child's latest creation or suggested activity to easily access this content later!

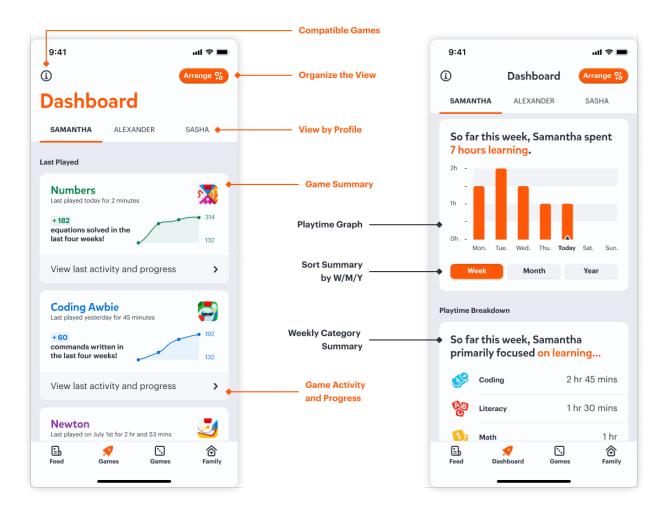
From the **Filter**, you can control your feed by showing only certain types of content or certain types of games.





### Dashboard

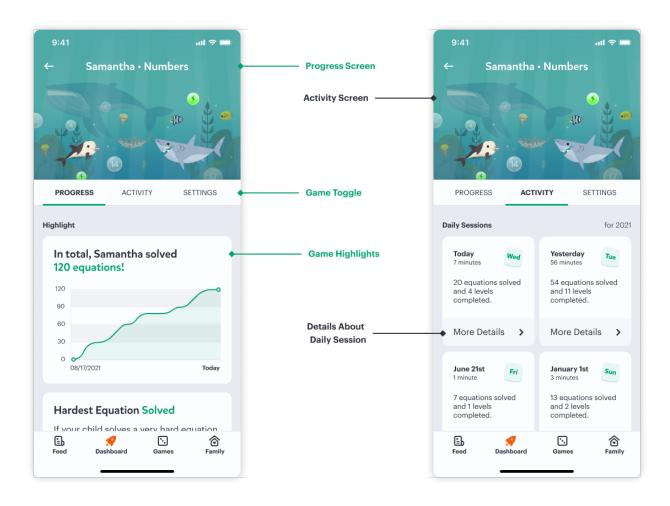
Check out what games your child has been playing, see their accomplishments, and dive deep into their progress. Within the **Playtime** graph and summary, you can easily view total learning playtime for the week, month, or year.





#### **Dashboard - Progress and Activity Screen**

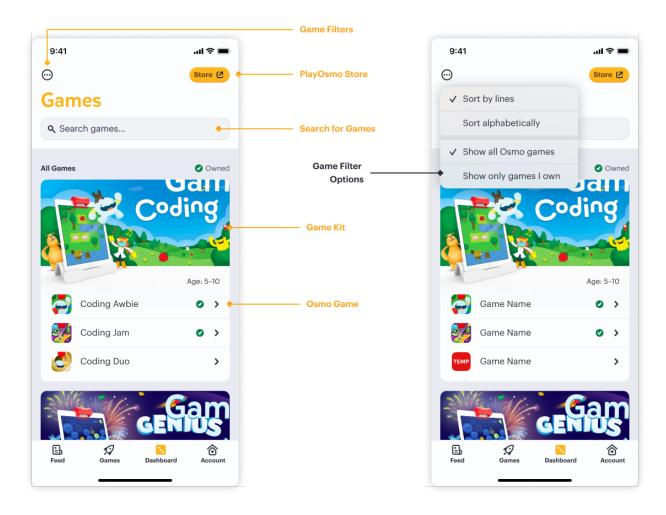
From the **Progress** screen, you can view your child's progress and accomplishments. From the **Activity** screen, you can dive deeper into additional breakdowns of your child's daily sessions.





## Games

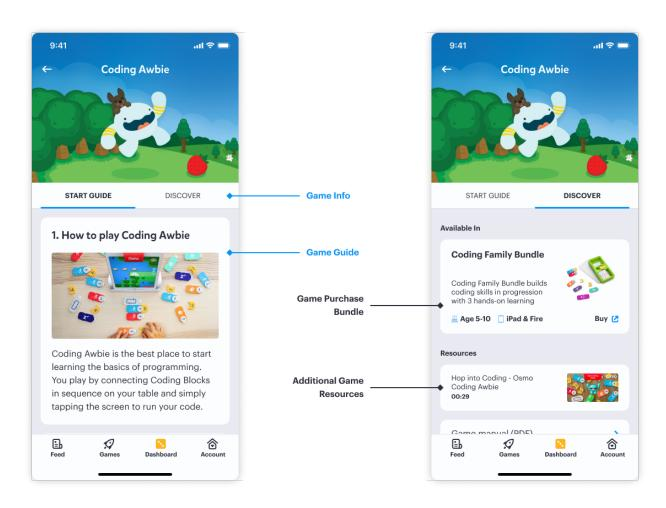
See what Osmo games you own, read game guides, resources, and discover how Osmo can continue to help your child learn.





#### **Games - Start Guide & Discover Games**

View an easy to understand **Start Guide** for each game in the Osmo ecosystem to learn how to play the game. Also, **Discover** additional resources and games to continue to help your child learn.

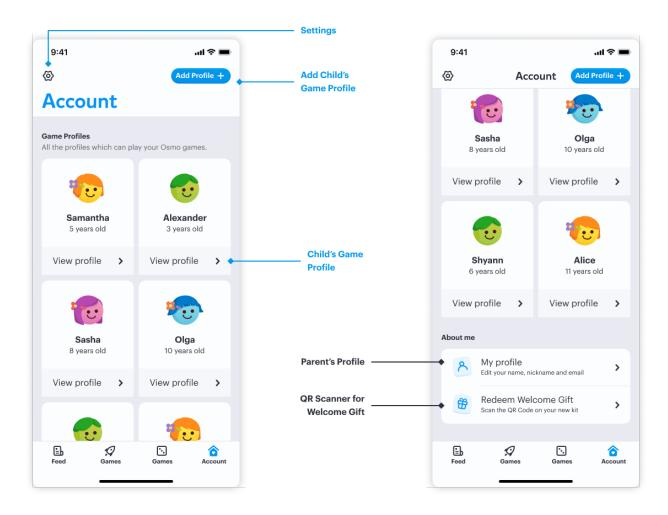




### Account

Take control of your child's Osmo game profile, your parent app push notifications, and redeem any Osmo welcome gifts.

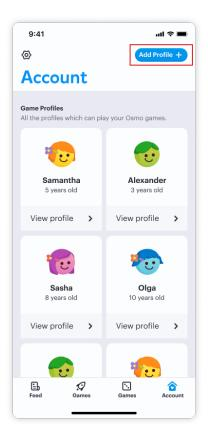
Easily Add, Edit, or Delete your child's game profiles.

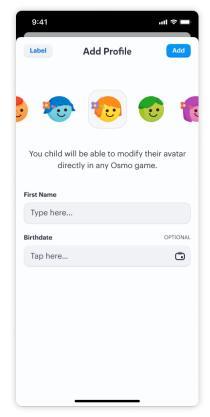


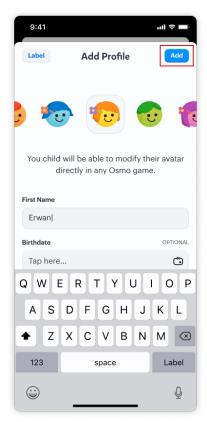


#### **Account - Multiple Game Profiles**

Navigate to Account in the Osmo Parent App. From there, you can add another Game Profile by clicking the Add Profile + on the top right corner. Note: Your child will be able to modify their avatar directly in any Osmo game.



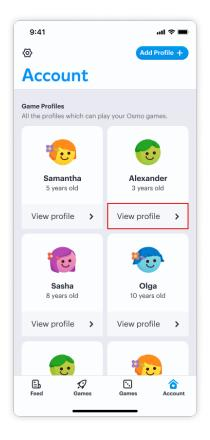


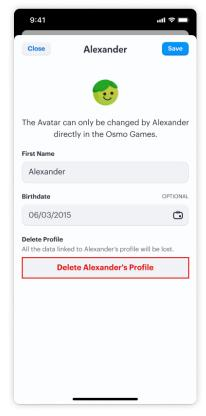


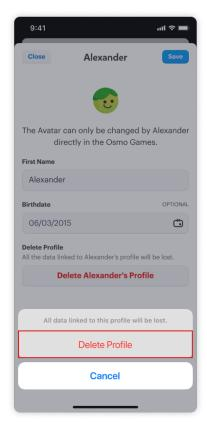


#### **Account - Delete Game Profiles**

Navigate to Account in the Osmo Parent App. From there, tap View Profile on the Game Profile that you would like to delete. The option to **Delete Profile** is located at the bottom. Note: If confirmed, all the data linked to the Game Profile will be lost.



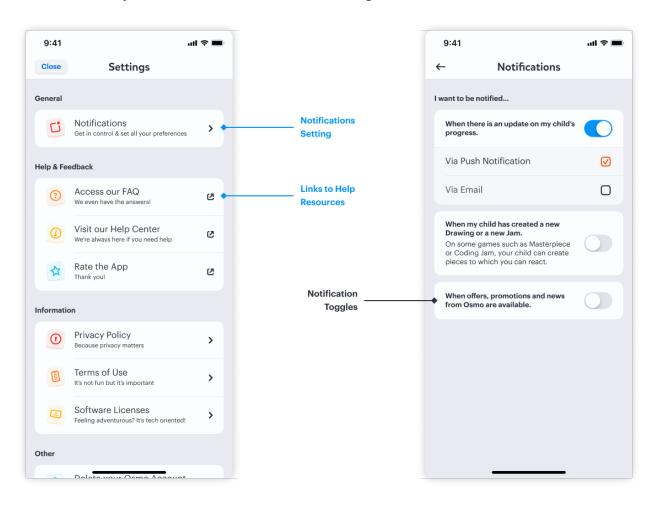






### **Account - Settings and Notifications**

Take control of your **Notifications** within the settings.

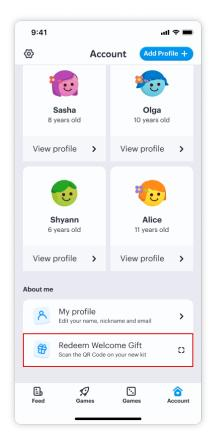


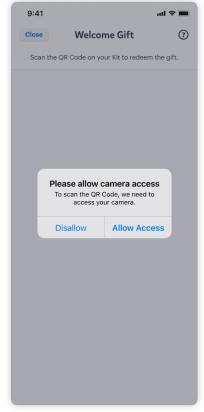


## **Other Questions**

# How do I redeem my Welcome Gift?

If your Starter Kit has a Welcome Gift, it is located on the inside tray. Use your parent app to scan the QR code and redeem it!







# How do I give feedback for the app?

We would love to hear from you on how we can improve the Osmo experience for you and your child. Please email <a href="mailto:osmoparentapp@tangibleplay.com">osmoparentapp@tangibleplay.com</a> for any feedback or comments!

